# CARD Coalition for African Rice Development

An Innovative Attempt for Agri. Dev't in Africa

August 17, 2015 at JICA Tsukuba Center Takanori SATOYAMA General Coordinator CARD Secretariat



# Outline

1. Context

## 2. What is CARD? - General

## 3. What is CARD? - CARD Supports/ Activities

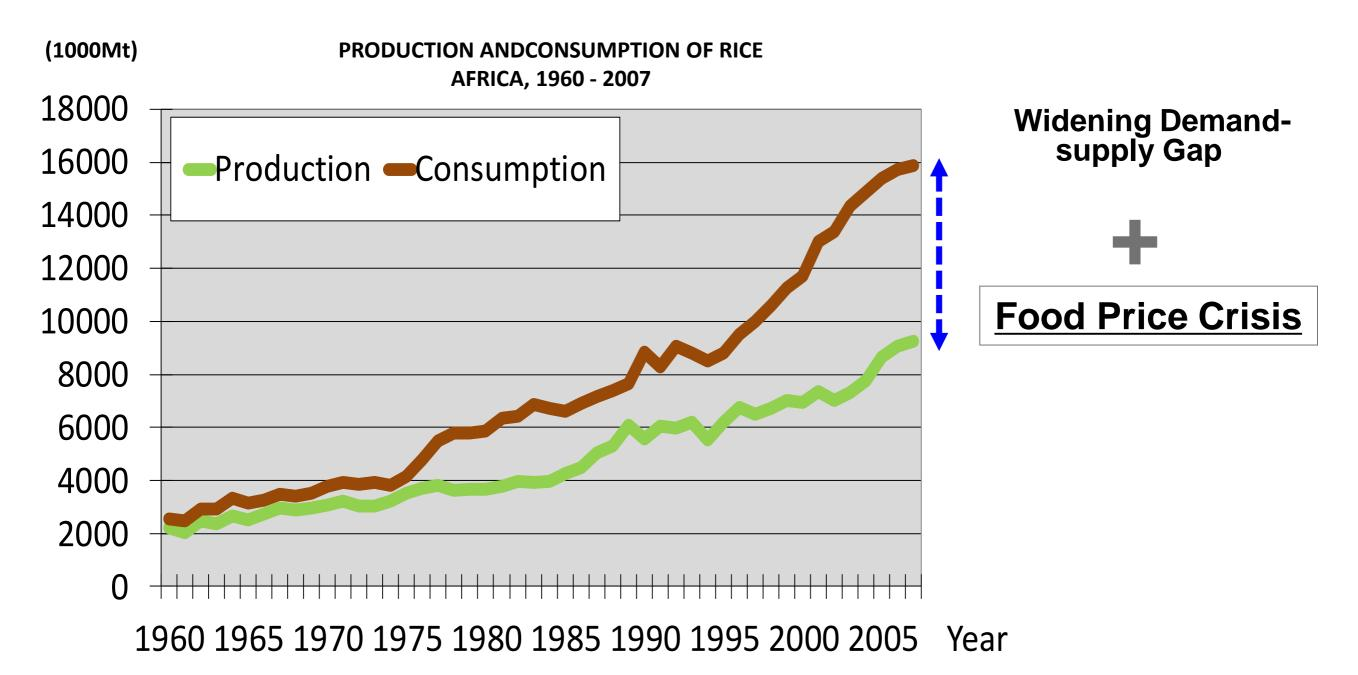
## 4. Progress



#### **1. CONTEXTS**

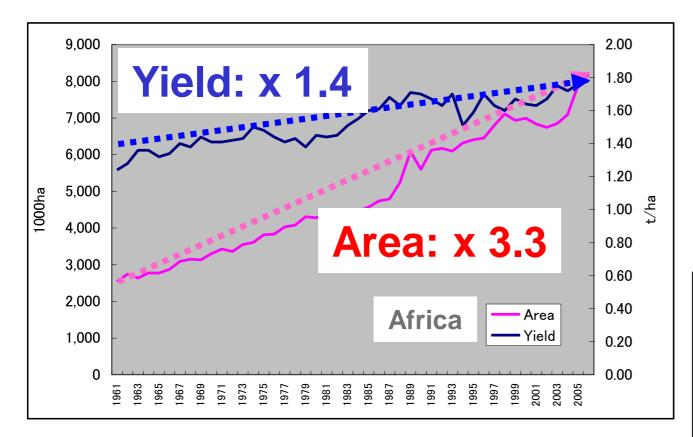


#### **1. Contexts**



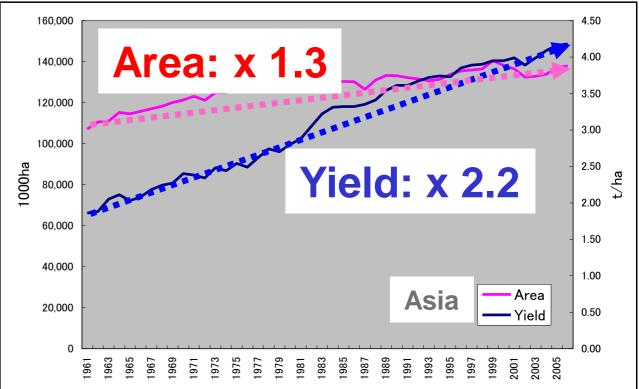


#### **1. Contexts**



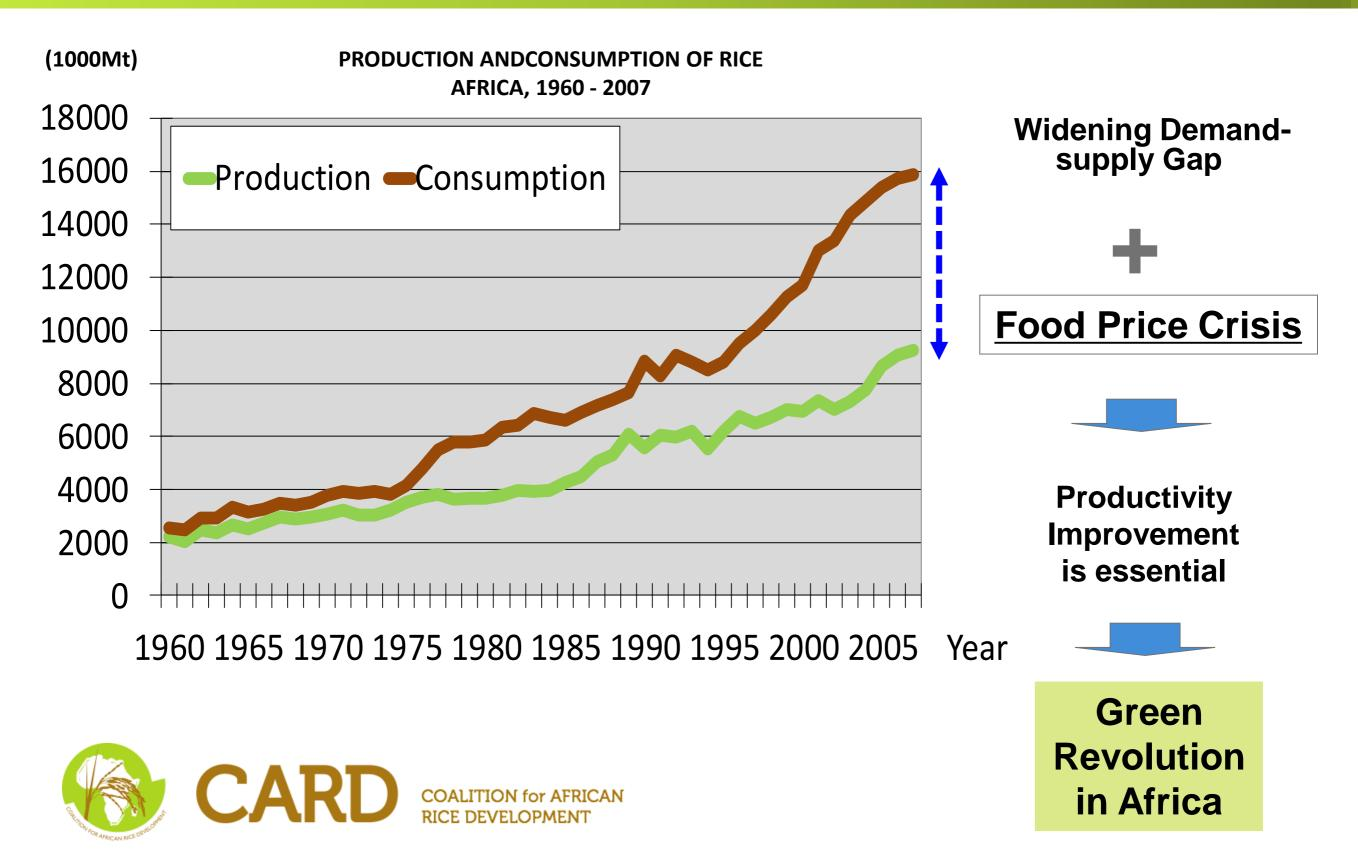
AFRICA

#### ASIA





#### **1. Contexts**



#### **2. WHAT IS CARD? - GENERAL**



### 2. What is CARD? - General

#### CARD(Coalition for African Rice Development);

- was established in 2008 at TICAD IV by AGRA, NEPAD, and JICA
- aims at doubling rice production in Sub-Sahara Africa by 2018
   Overall Goal
- is <u>a consultative group</u> of bilateral and multilateral donors and African and international organizations/institutions

Steering Committee members; AfDB, Africa Rice Center, AGRA, FAO, FARA, IFAD, IRRI, JICA, JIRCAS, NEPAD, WB

- fully respects African ownership and leadership
  - Participation of African Institutions, AfricaRice, AfDB, FARA, NEPAD
  - Alignment to CAADP
- provides supports, but not financial one
- works in 23 CARD member countries



#### 2. What is CARD? - GENERAL

#### **CARD Member Countries**

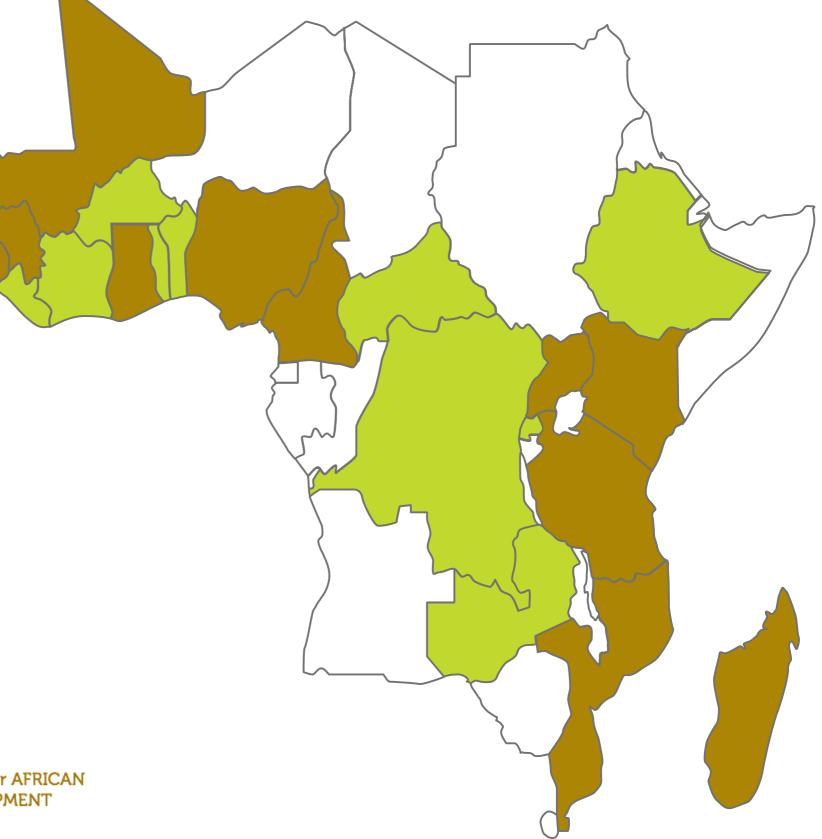
#### First Group Countries Cameroon, Ghana, Guinea, Kenya, Madagascar Mali

Madagascar, Mali, Mozambique, Nigeria, Senegal, Sierra Leone, Tanzania, Uganda

#### **Second Group Countries**

Benin, Burkina Faso, CAR, Cote d'Ivoire, DRC, Ethiopia, the Gambia, Liberia, Rwanda, Togo, Zambia





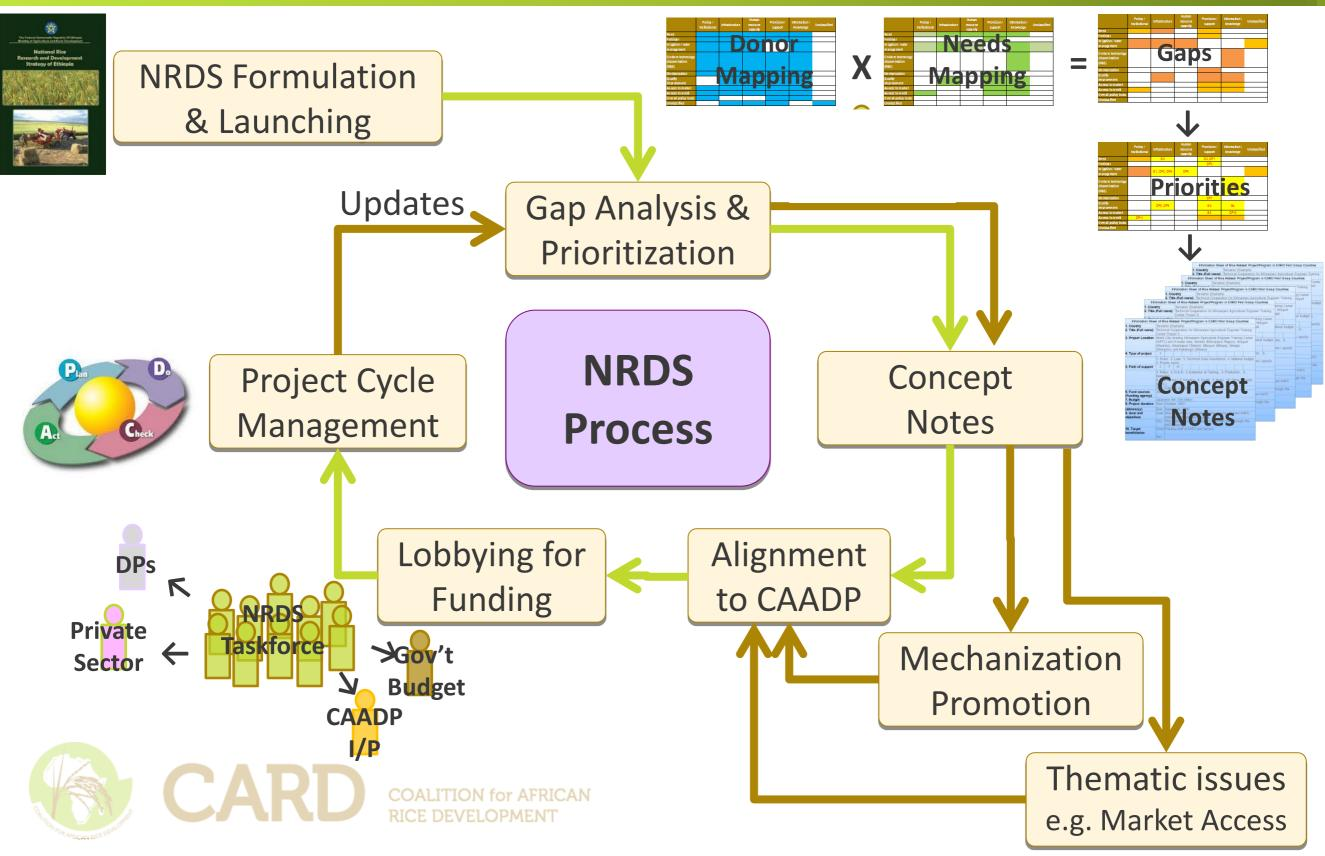
#### **3. WHAT IS CARD? - CARD SUPPORTS/ACTIVITIES**



# <CARD Supports >

- 1) Development and Implementation of Rice Sector Strategy (NRDS)
- 2) Supports in thematic areas
- 3) Capacity Development of actors in Rice Sector
- 4) Increased Investment through creation of enabling environment



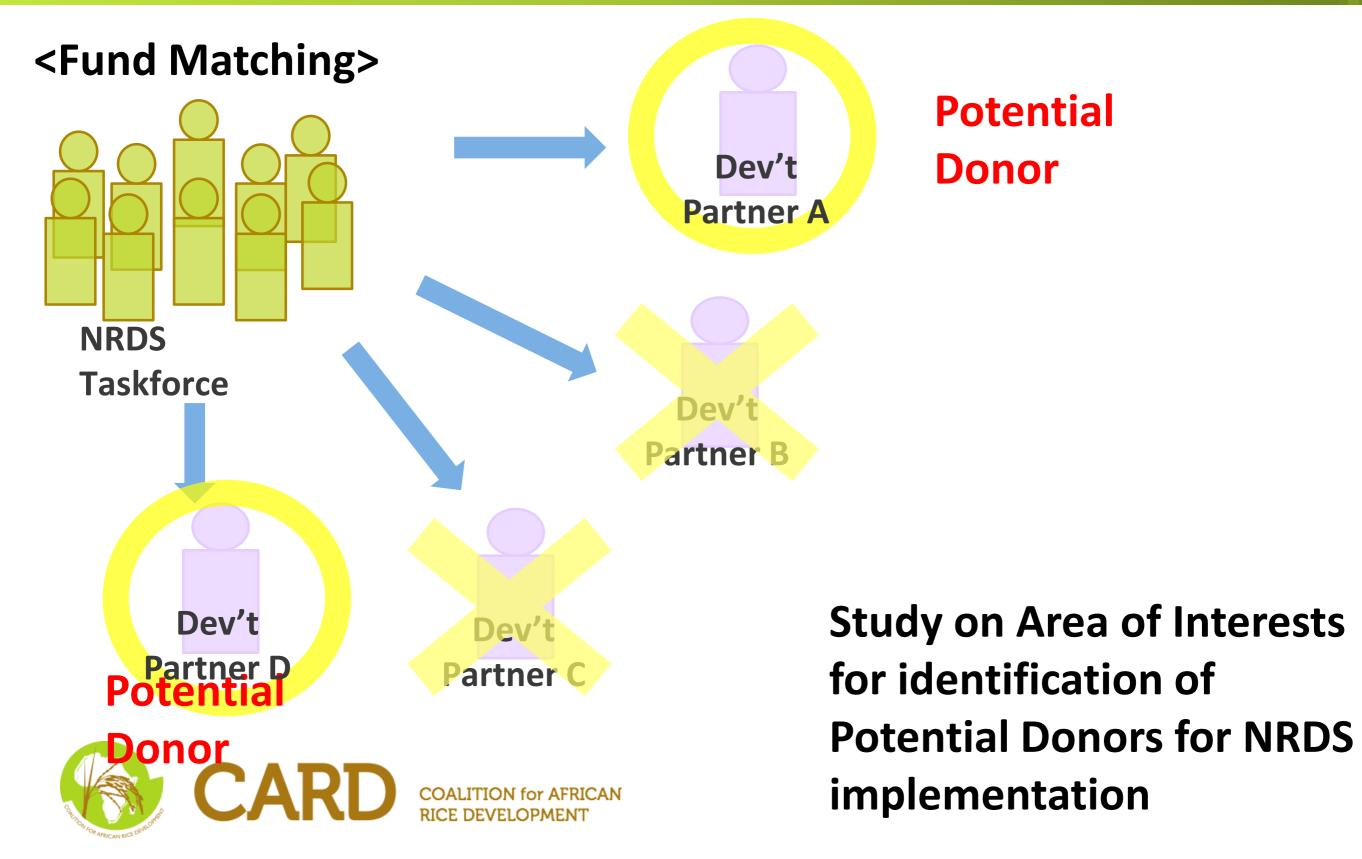


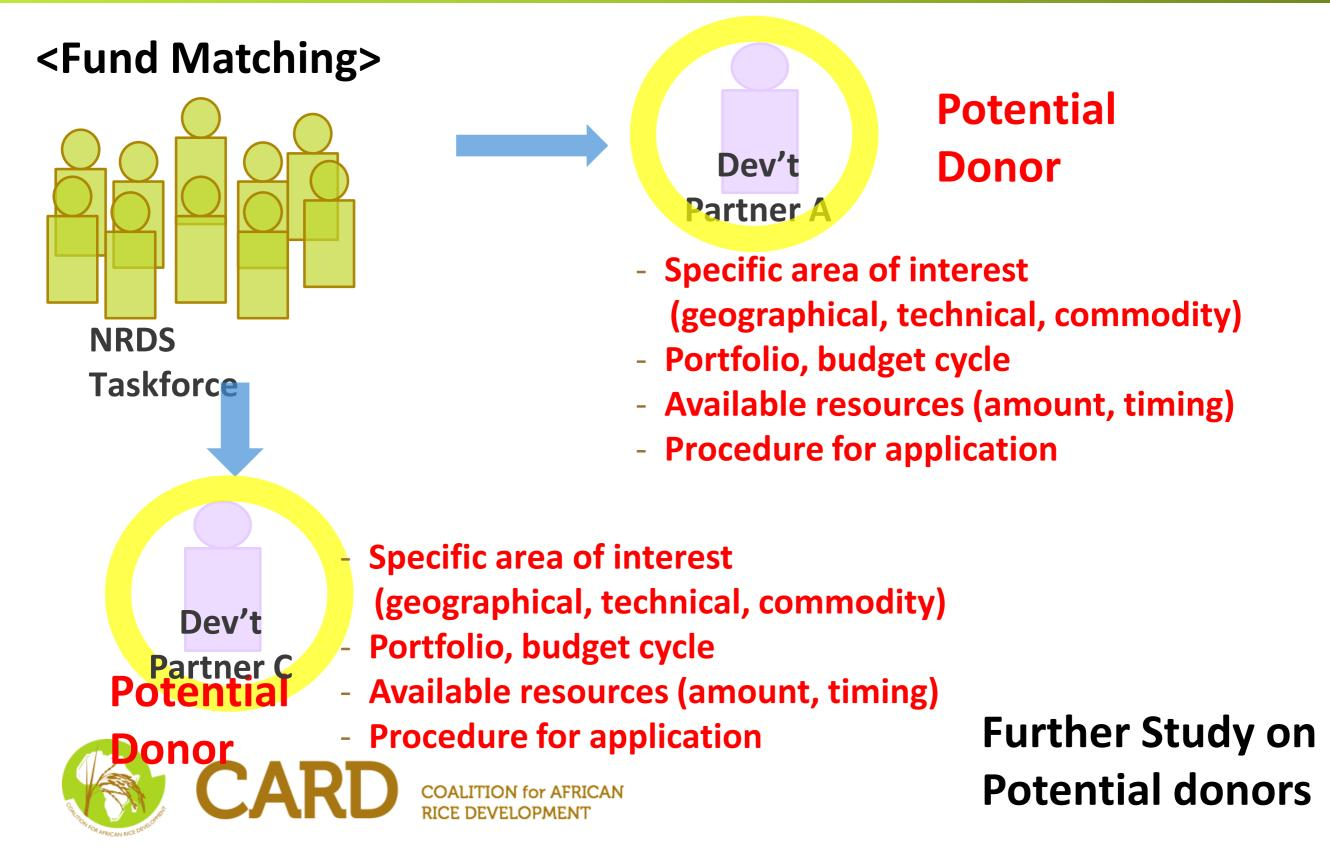
G1 Country	NRDS Formulatio n	Prioritisati on	Concept Notes	G2 Country	NRDS Formulatio n	Prioritisati on	Concept Notes
Cameroon	→	→	→ ■	Benin	<b>→</b>	<b>→</b>	→∎-
Ghana	<b>→</b>	<b>→</b>	→ =	Burkina Faso	<b>→</b>	<b>→</b>	->
Guinea	<b>→</b>	<b>→</b>	→ ■	Côte d'Ivoire	<b>→</b>	<b>→</b>	<b>→</b>
Kenya	→	→				_	_
Madagascar	<b>→</b>	<b>→</b>	→ ■	CAR	→	$\rightarrow$ $\mp$	
Mali	<b>→</b>	<b>→</b>	→ ■■	DR Congo	<b>→</b>	<b>→</b>	$\rightarrow$
Mozambique	<b>→</b>	→	$\rightarrow$	Ethiopia	→	→	→ 🔤
Nigeria	<b>→</b>	<b>→</b>	→ п	The Gambia		$\rightarrow$	
Senegal	<b>→</b>	<b>→</b>	→ 📭	Liberia	<b>→</b>	<b>→</b>	
Sierra Leone	<b>→</b>	→	$\rightarrow$	Rwanda	<b>→</b>	→	→=
Tanzania	<b>→</b>	<b>→</b>	→ 🗾	Тодо	<b>→</b>	<b>→</b>	→ ==
Uganda	<b>→</b>	<b>→</b>		Zambia	->	<b>→</b>	<b>→</b>

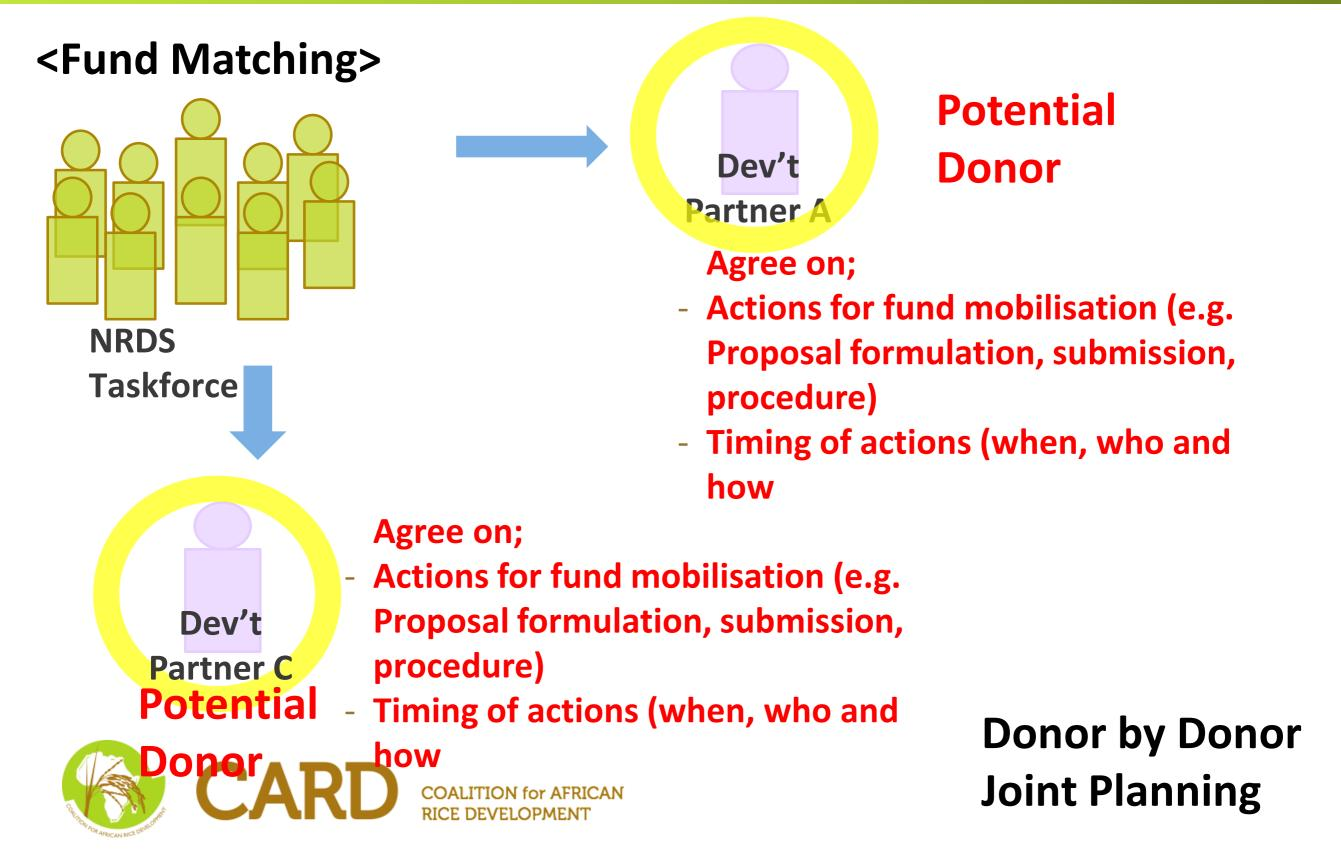




COALITION for AFRICAN RICE DEVELOPMENT







#### Calendar for fund matching activities (e.g. Ghana)

В	C	D	E	F	G	H	1 I I I I I I I I I I I I I I I I I I I	J	K	L	M	N	0
Country:	Ghana												
As of:	May-13												
		2013											
Name of DPs	Notes	May	Jun	Jul			Oct	Nov	Dec	12.0	Feb	Mar	Apr
		ividy	Jun	101	Aug	sep	UCL	NOV	Dec	Jan	reb	Mar	Apr
AfDB	Northern Rural Growth Program joint with IFAD (2008-15, USD 105 million) => Successive project (from 2015 on, with USD 50-100 million)							- Communic ation with AfDB in pipeline project formulation	To be continued	To be continued	To be continued	To be continued	To be continu
IFAD	"Ghana Bural Growth Program" (GRGP) is expected to start for 2015 -18		inclusion of GRGP - NRDS TF :	ate with the of Director for NRDS in the sends C/N to esent to Agr. chnical ell as high	To be continued	To be continued	To be continued	To be continued	To be continued	- NRDS Focal Point shall try to be involved in the formulation of the program	To be continued	To be continued	To be continue
World Bank	60 million) Both programs have just started, so C/N could be considerd to	within MOF - NRDS Fo- should corr with the pro	con ing of NRDS A cal Point imunicate ject manager and GCAP	To be continued	To be continued	To be continued	To be continued	To be continued	To be continued				
AFD	Rice Sector Support Project (RSSP) will be terminated in 2014. In the succesive project, C/N inclusion can be considered.		NRDS TF shall send C/N to AFD		Pipeline formulation will start.	NRDS Focal Point shal be included in the frmulation of the							
USAID	ADVANCE program will be completed in Dec 2013. Followup project on value chain is in pipeline (2014-18)		shall start	NRDS Task Force shall try to include the NRDS C/N as component s in the new project	To be continued	To be continued	To be continued	To be continued	To be continued				

# <Fund Matching >

- Key for Success
- Ownership and Self-Initiative by NRDS Task Force
- Accountability and Coordination with the Ministry
- Flexibility (Anything contributing to NRDS implementation should be incorporated)



Development and Implementation of Rice Sector Strategy (NRDS: National Rice Development Strategy)

 $\rightarrow$  Most Important Activity of CARD at country level

#### < Values of NRDS development and Implementation>

- All these process is carried out by the government of CARD member states. CARD provides only facilitation. (Strengthened Capacity in planning and implementation, country-owned Strategy make application possible)
- Tailor-made strategy specific to the respective country (Optimal, needs-based)
- Commodity-based focus (enable comprehensive interventions across the whole value chain)
- Commonly-shared strategy for rice sector development (better coordination of stakeholders)

# **3. What is CARD? - CARD Supports/Activities 2) Thematic Support**

## **Mechanization Pilot**

(6 countries: Cameroon, Madagascar, Rwanda, Senegal, Tanzania, Uganda)

- Policy aspects
- Technical Aspects
- Private Sector Development/ PPP

# Seed Pilot

(10 countries : Burkina Faso, Cameroon, Cote d'Ivoire, Ghana, Guinea, Madagascar, Nigeria, Senegal, Tanzania, Uganda)

- Legislation/ Institution/ Policies
- Technical Aspects
- Market Aspects
- Private Sector Development



## 3. What is CARD? - CARD Supports/Activities 2) Thematic Support

<Mechanization Process>



IRRI



**Policy/Capacity Track** 

Identify key policy tools/institutional capacities in facilitating mechanization value chain (particularly in enabling environment for the private sector)

#### **Technical Track**

**Identify specifications of required** machineries for different *ecosystems* of rice production

To be approved by the Ministry

Formulate intervention plans to build on the outputs from the identification work on Technical and Policy/Capacity tracks

Workshop (Nairobi, Feb '12)

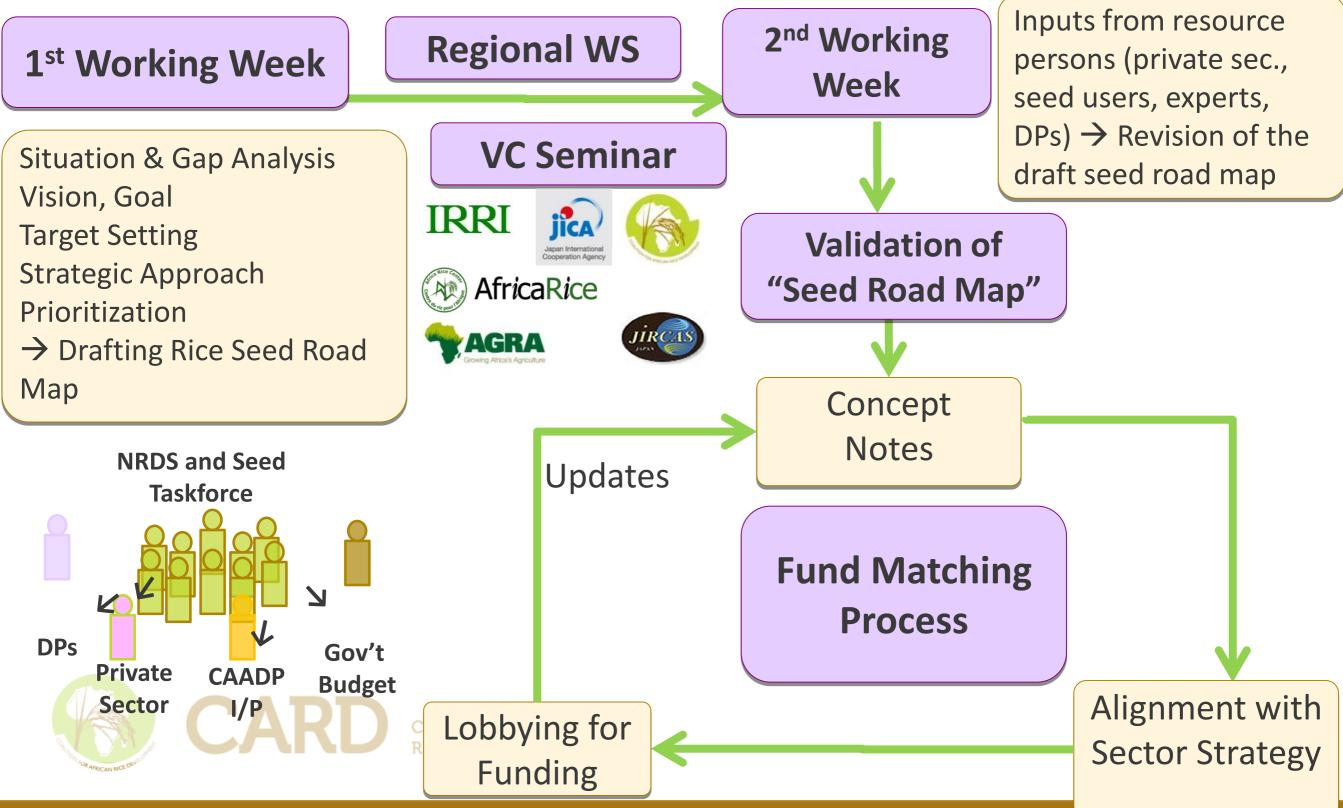
\*



Workshop (Nairobi, Oct '12)

## 3. What is CARD? - CARD Supports/Activities 2) Thematic Support

#### <Seed Process>

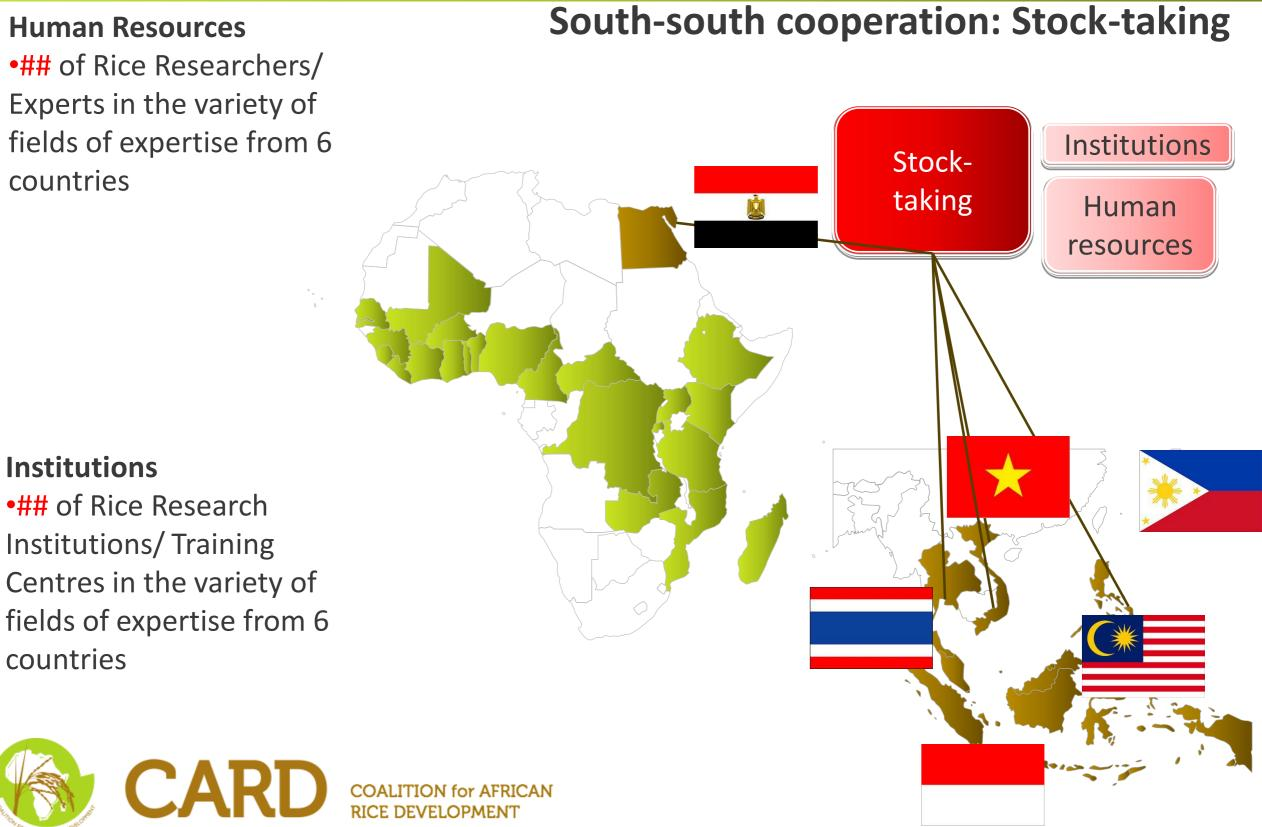


#### (3) Capacity Development

CARD Provides member countries with opportunities for capacity development (Mainly through South-South Cooperation)

- Training on relevant technical areas (e.g. Seed, WUA, Rice Quality Improvement)
- Study Tour and exchanges of knowledge and information (Mechanization)
- Capacity Building in planning and implementation (NRDS Process)





#### Topics

#### South-south cooperation: Video Conference Seminar

Seed multiplication / distribution (19 Sep)
On-farm / off-farm techniques for grain quality improvement (for smallscale farmers) (19 Oct)
Water User Association (16 Nov)

#### **Target participants**

•Government organisations (staff involved in seed distribution,

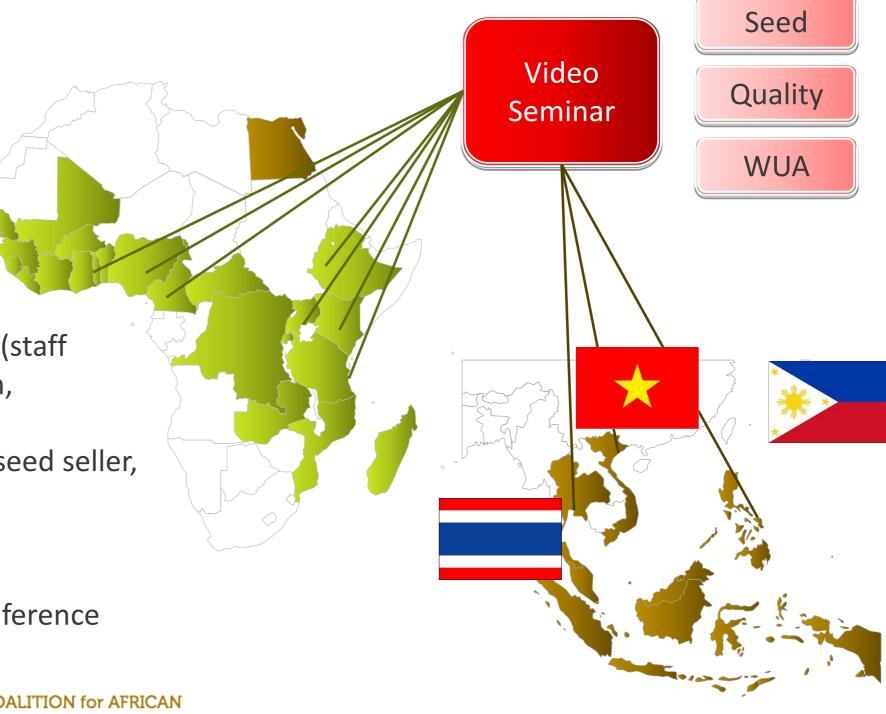
irrigation)

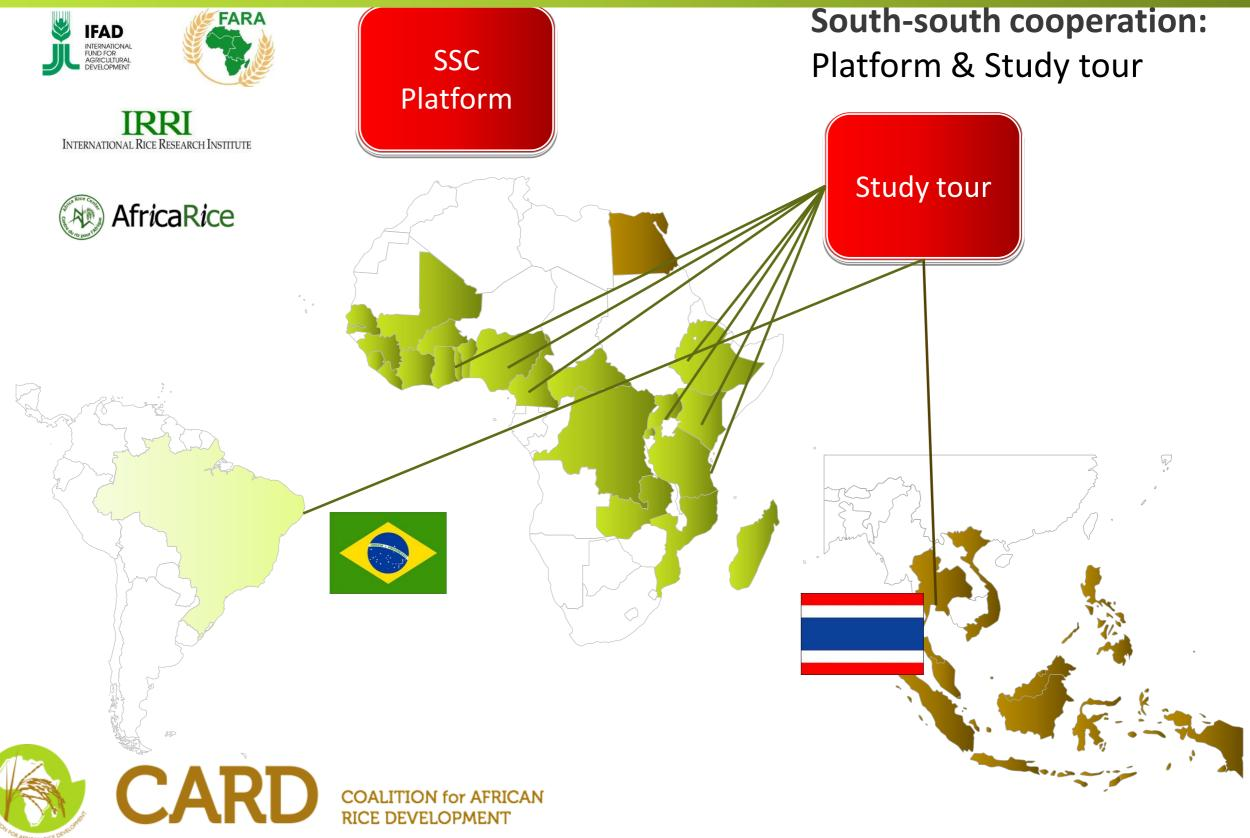
- •Private-sector companies (seed seller, rice miller)
- •Farmers' groups

#### Format

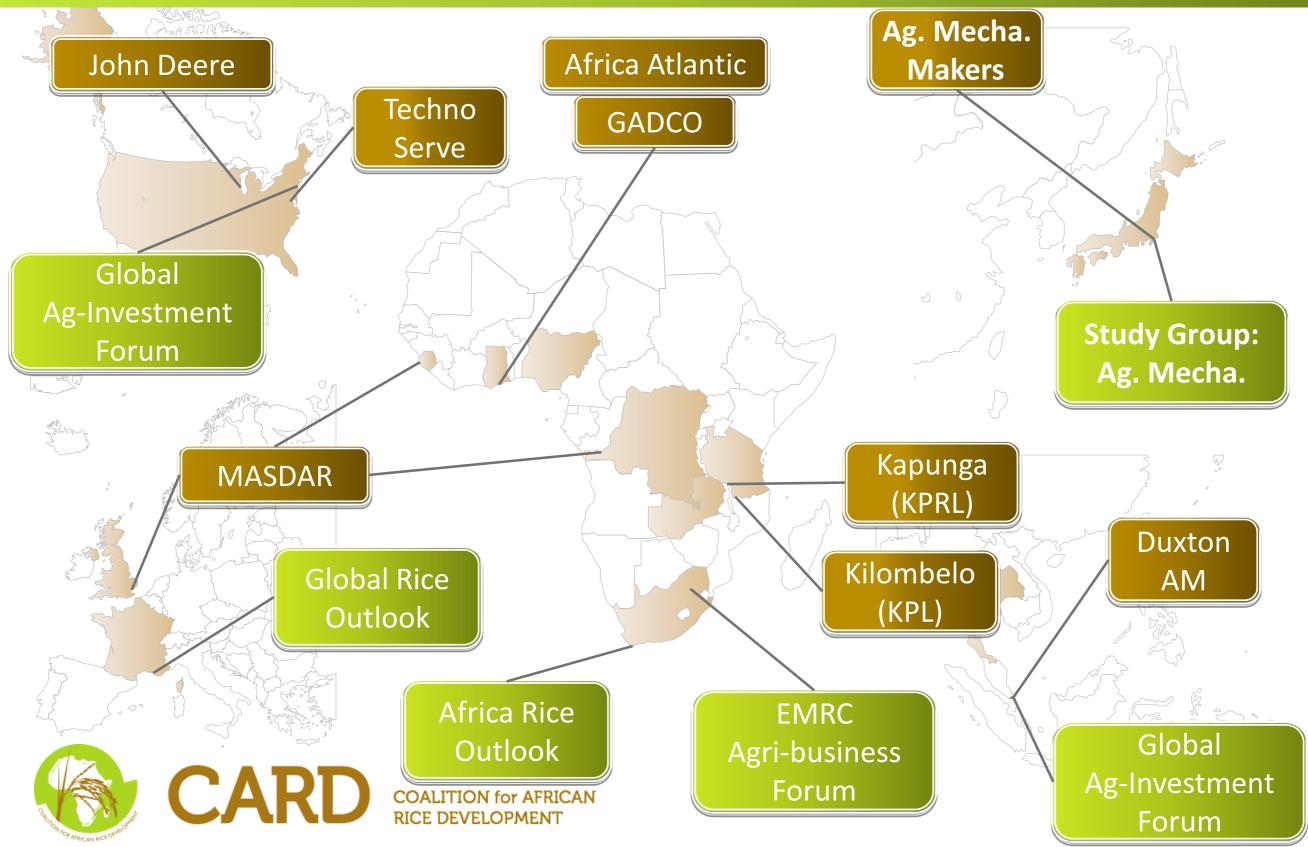
Lectures through video conference







# 3. What is CARD? - CARD Supports/Activities4) Creation of Enabling Business Environment



# 3. What is CARD? - CARD Supports/Activities4) Creation of Enabling Business Environment



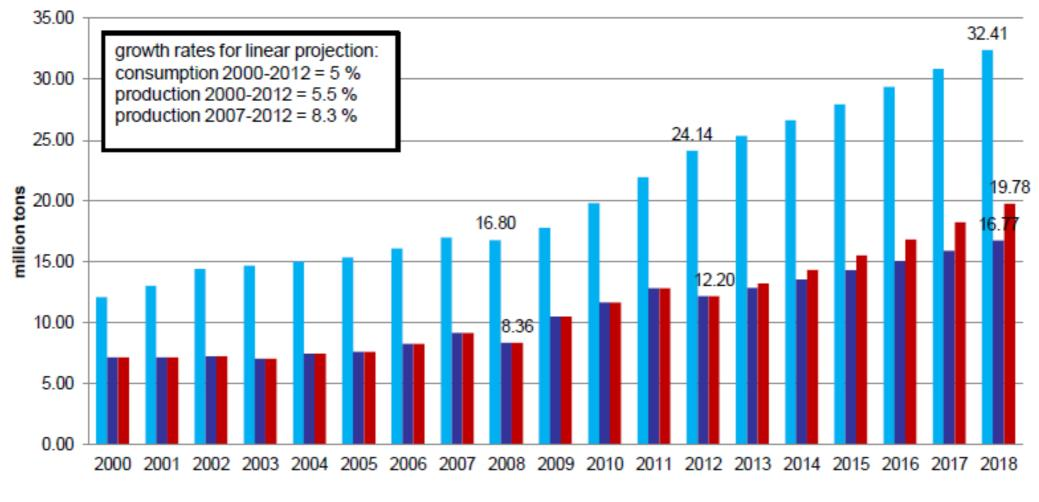
## 4. PROGRESS



#### 1. Intro – General Progress of CARD

#### Reduced gap between production and consumption by 2018 and on target to double production from 8 MT in 2008 to 20 MT in 2018

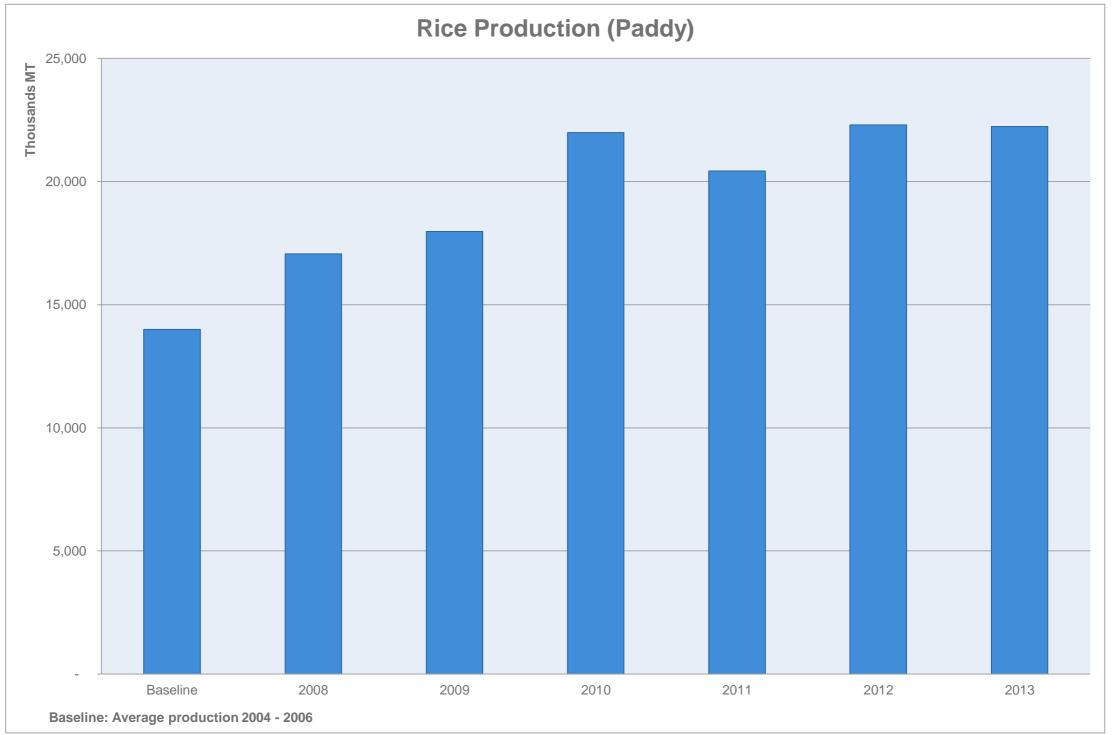
USDA production and milled rice consumption (prod + imports) T2000-2012



consumption with trend 2000-2012 production with trend 2000-2012 production with trend 2007-2012



#### 4. Progress – General Progress of CARD





COALITION for AFRICAN RICE DEVELOPMENT Overall production increased by 59%

#### 4. Progress - NRDS Implementation

#### Stocktaking Results (Non-exhaustive)

Name of Country	No. of CARD-labeled projects (past and on-going)	Partners
Burkina Faso	5	Taiwan, GIZ, KfW, WB, others
Cameroun	7	JICA, Korea, WB
Senegal	17	FAO, JICA, AFD, AfDB, WB, Spain, USAID, others
Uganda	12	WB, Netherland, IFDC, JICA, others
Madagascar	4	JICA, WB, AfDB
Tanzania	6	USAID, JICA, WB Others
Zambia	2	FAO, JICA



#### 4. Progress - NRDS Implementation

#### Stocktaking Results (Non-exhaustive) - Continued

Name of Country	No. of CARD-Labeled projects (past and on-going)	Partners
Ethiopia	3	JICA
Ghana	9	AFD, WB, JICA, IFAD, FAO, Others
Rwanda	4	JICA, Korea, WB
Cote d'Ivoire	17	BADEA, JICA, Private, Others
Regional	5	FAO, AfricaRice
Total	91	



# Thank you

